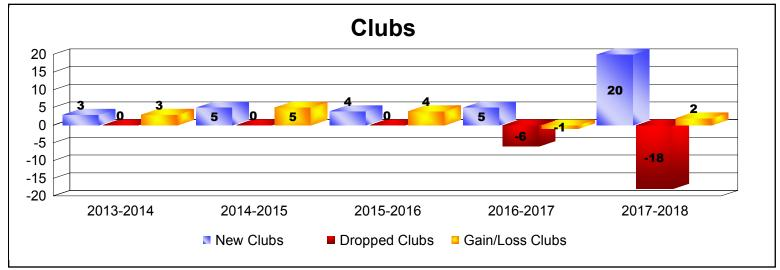
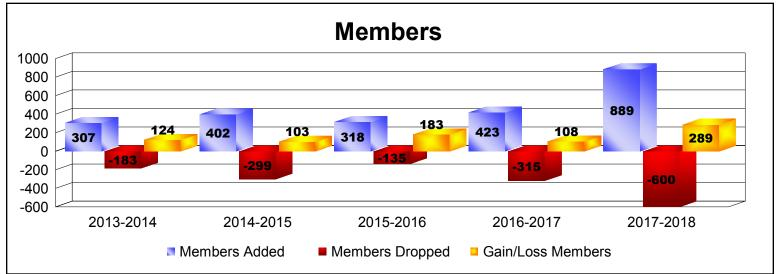
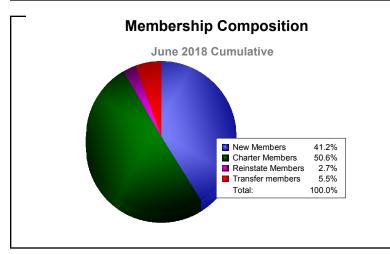
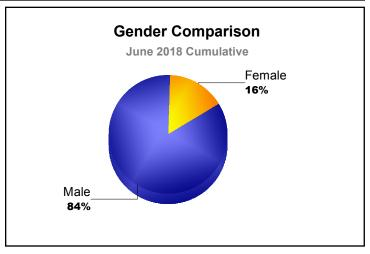
District 315B4 As of June 2018 Cumulative

Year	New Clubs	Dropped Clubs	Gain/ Loss Clubs	New Members	Charter Members	Reinstate Members	Transfer Members	Total Member Added	Total Members Dropped	Gain/ Loss Members
2013-2014	3	0	3	227	72	7	1	307	-183	124
2014-2015	5	0	5	261	121	15	5	402	-299	103
2015-2016	4	0	4	207	88	22	1	318	-135	183
2016-2017	5	-6	-1	298	113	9	3	423	-315	108
2017-2018	20	-18	2	366	450	24	49	889	-600	289
Average	7	-5	3	272	169	15	12	468	-306	161









MBR0065 Page 1 of 1 8/27/2018 9:23:18AM